# Spot the difference There are 10 differences between these two pictures. Some are harder than others to spot: if you're stuck, ask a friend or parent to lend a second pair of eyes! You'll find all the answers on page 13 of this document.





#### Christmas movie quiz Do you love Christmas films? Think you can identify them all? Each of our 12 questions contains a single line of dialogue from a well-known festive film. Guess the films correctly to gain Christmas kudos! Which movies are the following lines from? You'll find all the answers on page 13 of this document. 1. "Keep the change, ya filthy animal!" 5. "Just because every child can't get his wish, that doesn't mean there a) A Christmas Carol isn't a Santa Claus." b) Home Alone a) White Christmas c) A Muppet Family Christmas b) Miracle on 34th Street d) 12 Men of Christmas c) Naughty or Nice d) Elf 2. "Put that cookie down... NOW!" a) The Angel of Pennsylvania Avenue 6. "J What do you want? You want the moon? Just say the word, b) Christmas Man: A Santa Parody Film and I'll throw a lasso around it c) Jack Frost and pull it down." d) Jingle All The Way a) Three Wise Guys b) Love Actually 3. "I don't make merry myself at Christmas, and I can't afford c) It's a Wonderful Life to make idle people merry" d) Die Hard 2 a) Jingle Jangle: A Christmas Journey 7. "Mom? This box is meowing." b) Elf a) Bad Santa c) Scrooge b) Snow, Snow, and More Snow d) Jack Frost c) National Lampoon's 4. "5.30, jazzercize; 6.30, dinner with Christmas Vacation me. I can't cancel that again." d) The Muppet Christmas Carol a) How The Grinch Stole Christmas b) Bad Santa c) I Saw Mommy Kissing Santa Claus d) Let It Snow



#### **Guess the Christmas lyrics** Think you know your Wham! from your Wizzard? In the following 10 questions, we'll give you a single line from a well-known Christmas song. Just tell us the name of the song! You'll find all the answers on page 13 of this document. "I don't care about the presents 4. "This year, to save me from tears underneath the Christmas tree" I'll give it to someone special" a) A BTS Christmas Wish a) Step Into Christmas b) Mr Blobby's Christmas b) Last Christmas c) All I Want For Christmas Is c) Merry Christmas Everybody My Two Front Teeth d) It's Beginning to Look a Lot d) All I Want For Christmas Is You Like Christmas 5. "The mood is right, the spirit's up, 2. "You will get a sentimental feeling we're here tonight and that's enough" when you hear voices singing, let's be jolly" a) Christmas is Crackin' a) Rockin' Santa b) Wonderful Christmastime b) Rockin' Robin c) I Wish It Could Be Christmas Every Day c) Rockin' Around the Christmas Tree d) Step into Christmas d) Rockin' In The Free World 6. "When the kids start singing and 3. "Dancin' and prancin' in Jingle Bell the band begins to play" Square, in the frosty air" a) I Wish It Could Be Christmas a) Jingle Bell Rock **Every Day** b) Jingle Jangle Jingle b) Heavy Metal Christmas c) Jingle Bells c) White Christmas d) Christmas Time (Don't Let d) Driving Home for Christmas the Bells End)



# Strawberry Santas

The perfect addition to a festive feast! Children of all ages will love these sweet treats, and can help put them together.



#### Method

- **1.** Remove the stalks from the strawberries to create a flat base.
- 2. Cut the top off each one (about a third of the way down from the pointed end) and save for later. Stand the strawberry bases on a serving platter.
- **3.** Mix the cream cheese and icing sugar until smooth and creamy.

#### **Ingredients**


- 20 medium/large strawberries
- 100g cream cheese (or a dairy-free alternative)
- 4-6 teaspoons gluten-free icing sugar, to taste
- 40 mini chocolate chips (milk or dark)
- **4.** Pipe or spoon 1 teaspoon of the icing onto the flat strawberry tops.
- 5. Place the top third of the strawberry on top of the icing, and carefully add a tiny scoop of the mixture on the tip of the strawberry to create a pompom on top of Santa's hat.
- **6.** Gently place 2 chocolate chips onto each 'face' to create eyes.
- **7.** Refrigerate until ready to serve.

Share your creations with us on social media: just tag @sightsavers!



#### **Snow bites**

These delicately crumbly biscuits are easy to make, and are perfect for snacking, gifting or leaving out for Father Christmas.



#### Method

- **1.** Preheat the oven to 320°F/160°C and line two baking sheets with non-stick baking paper.
- **2.** Spread the almonds on a baking sheet and toast for 5-8 minutes.
- **3.** Once the almonds are cool, chop them in a food processor and set aside for later.
- **4.** Beat the butter, caster sugar and brandy until combined and creamy.
- **5.** Mix in the flour and finely chopped almonds with your fingers to make a dough.

#### Ingredients

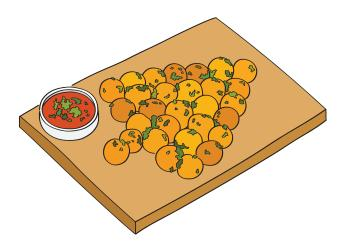
- 300g whole almonds
- 230g salted butter (or vegan alternative)
- 150g caster sugar
- 1 tbsp brandy (or orange juice)
- 250g plain flour
- Icing sugar (for coating)
- **6.** Roll the dough into balls about the size of a walnut and place on the prepared baking sheet.
- **7.** Bake for 15-20 minutes until slightly puffed and golden.
- **8.** Allow to cool for 5 minutes before transferring onto a wire rack.
- **9.** When they're fully cooled, sprinkle icing sugar over your snow bites and serve.

Share your creations with us on social media: just tag @sightsavers!



#### Pull-apart Christmas tree

Easy and cheesy, this garlic bread doubles as a crowd-pleasing centrepiece. Just be willing to get your hands covered in garlic butter.



#### Method

- **1.** Preheat the oven to 450°F/230°C and line a baking sheet with nonstick baking paper.
- **2.** Cut the mozzarella into 2cm cubes and set aside.
- Sprinkle flour onto your worktop.
   Divide the dough in two, then roll each piece of dough into a long rectangle. Cut dough into 5cm squares (you'll need 33 in total).
- **4.** Wrap a piece of dough around each piece of mozzarella, forming a tightly sealed ball.

#### **Ingredients**

- 125g mozzarella
- 500g pizza dough (readymade or home-made)
- 1 egg
- 60g butter
- 50g parmesan, finely grated
- 4 garlic cloves, crushed
- 1 tbsp thinly chopped basil
- 1 tbsp chopped rosemary
- 1 tbsp chopped parsley
- **5.** Put the balls seam-side down on the baking sheet, touching each other, in a Christmas tree shape.
- **6.** Beat the egg, then brush onto the dough balls. Bake for 15 to 20 minutes, until golden brown.
- **7.** Melt the butter, then whisk in the Parmesan, garlic and herbs.
- **8.** When the Christmas tree is baked, brush the butter mixture on top. Serve warm with tomato sauce.

Share your creations with us on social media: just tag @sightsavers!



# Make your own Christmas bauble

Add some creativity to your Christmas tree by crafting a home-made decoration. Perfect for younger family members!

#### What to do

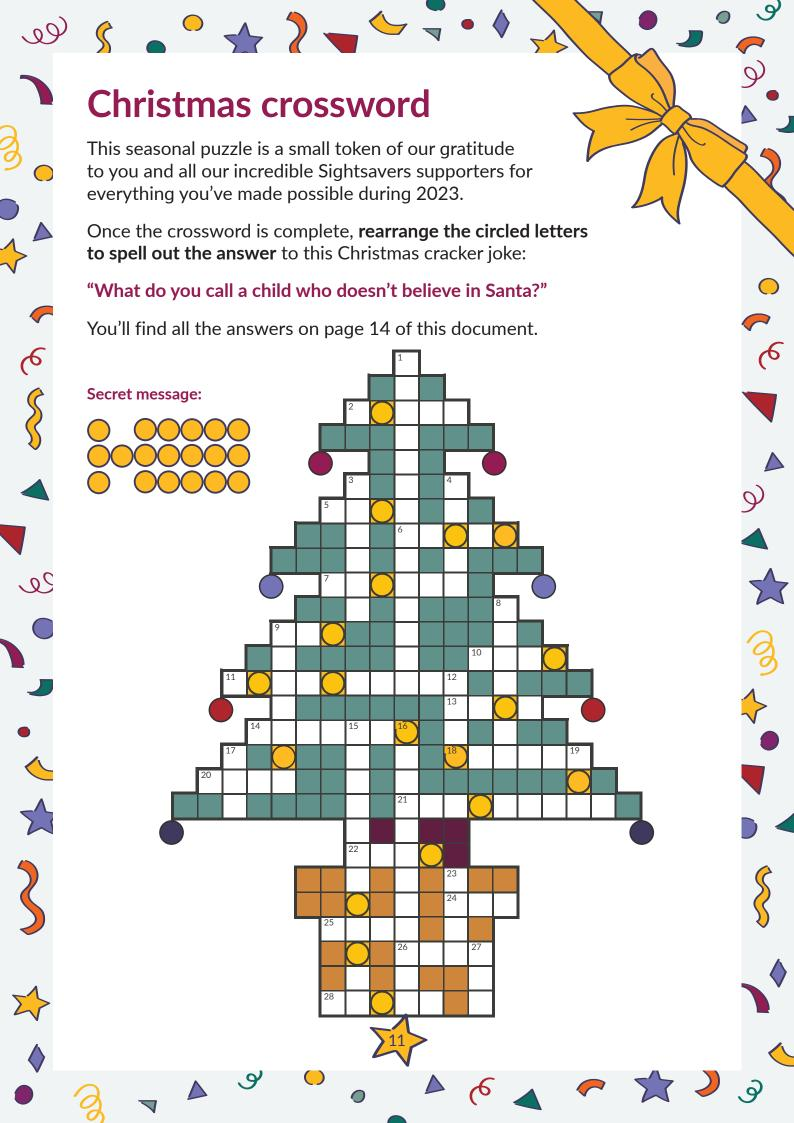
- **1.** Grab some pens or pencils and colour in the bauble images on the next sheet. Be creative!
- 2. When you've finished colouring, use scissors to cut out all five circles. Fold them in half, making sure each image is on the inside.
- **3.** Take one of the folded circles, apply glue to one side, then stick a second folded circle to it. Make sure the images are upright and the straight edges line up.
- **4.** Repeat with each circle until they're all connected. Don't glue the final two sides together yet: you still need to add a thread.
- **5.** Cut a length of thread or string (about 25cm long to make sure it's big enough to loop over the branches of your tree). Fold it in half to create a loop.

## What you need

- Bauble images to colour in (see the next sheet)
- Coloured pens, pencils or crayons
- Scissors
- Glue stick
- Thread or string for hanging
- 6. Put a dab of glue at the top of the central fold of your bauble, then attach the cut ends of the thread (not the loop) to this.
  Glue the thread about 2cm into the centre of the bauble to make sure it's secure.
- 7. Now to finish your bauble.

  Take hold of the semi-circles at each end and pull them gently round towards each other, so the segments fan out and create a globe shape.
- 8. Glue the two sides together so the thread is secured between them. It's important to seal the corners so the thread doesn't slip. You may need to pinch the sides together until the glue dries.
- **9.** When the glue on your bauble is dry, hang it on your tree. Ta-dah!





#### Clues Down Across 'The \_\_\_\_'s on, The feeling's here, Sightsavers would like to wish you this, and a [16 down]! (5,9) That only comes, This time of year' ('Wonderful Christmastime', Paul Noisy gift received on the eleventh McCartney) (5) day of Christmas? (6) Make one of these if you find a coin in 4 It might arrive at your Christmas your Christmas pudding (4) dinner by boat (5) The traditional way to cook a turkey 1947 and 1994 Christmas film: at Christmas (5) on 34th Street (7) Snowman with a corn cob pipe and a If you find an emperor in Antarctica, button nose (6) it's probably one of these (7) Mince and pumpkin are varieties of 12 What you want if you're dreaming of a this baked treat (3) white Christmas (4) 10 Type of bed commonly seen in a 15 2003 Christmas rom-com directed by nativity scene (4) Richard Curtis (4,8) 11 Eye protection you're unlikely to need **16** Sightsavers would like to wish you in December (10) this, and a [1 down]! (5,3,4) 13 Children hope they're on this list! (4) 17 Seasonal phrase: Glad tidings of 14 He guides Father Christmas's sleigh comfort and \_\_\_ (3) through the night sky (7) 19 Meat commonly eaten with Christmas 18 Leafy garland you might hang on your dinner (3) door at Christmas (6) 23 It's often mulled over at Christmas! (4) 20 Jesus was \_\_\_\_ in a stable on 27 Winter sports equipment that Christmas Day (4) attaches to a person's foot (3) 21 Festive fun for all the family? Oh yes it is! (9) 22 Striped sweet popular at Christmas: candy \_\_\_\_ (4) 24 Cold word that sounds like I see! (3) 25 Christmas hit originally sung by Eartha Kitt: Santa \_\_\_\_ (4) **26** Sightsavers works hard to help treat To complete the crossword and protect these (4) online, or to make a donation, visit sightsavers.org/crossword 28 One of the gifts given to Jesus by the Three Wise Men (5)

## Answers

#### Spot the difference



#### Christmas movie quiz

- 1. b) Home Alone
- 2. d) Jingle All The Way
- **3.** c) Scrooge

ی

- 4. a) How The Grinch Stole Christmas
- 5. b) Miracle on 34th Street
- 6. c) It's a Wonderful Life
- 7. c) National Lampoon's Christmas Vacation
- 8. b) Arthur Christmas
- 9. d) Jack Frost
- 10. c) Love Actually
- 11. b) Die Hard
- **12.** b) Elf

## **Guess the Christmas lyrics**

- 1. d) All I Want For Christmas is You
- 2. c) Rockin' Around the Christmas Tree
- 3. a) Jingle Bell Rock
- 4. b) Last Christmas
- 5. b) Wonderful Christmastime
- **6.** a) I Wish It Could Be Christmas Every Day
- 7. d) Blue Christmas
- 8. d) Feliz Navidad
- 9. a) Step Into Christmas
- 10. c) Santa Baby

#### **Christmas crossword** Μ Secret message: Ε R Τ Y R P C G 6 Н R P R 0 S E V R S Т Μ (E)P Μ Ε R B Ν G Α S S S Α Εl G Ν Ε R U D 0 Ρ 0 L Α W) Ε R Α Н 0 Ο В R Ν P ME Ρ Ε AN OMΑ Y C Α Ν (E)W Т Ε Υ W С Α В Υ Ν В Ε Ε S K Α L R Sightsavers